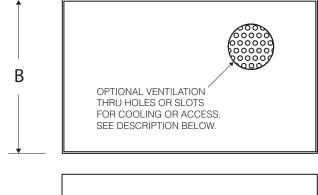
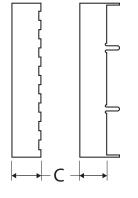
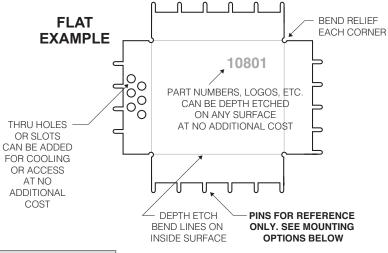
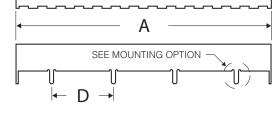
## HIT ENTER AS YOU FILL IN THE SHADED AREAS TO COMPLETE THE STANDARD SHIELD DESCRIPTION BEND RELIEF





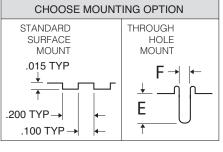




N DIMENSIONS CLEAR		СН	
Α			
В			
С			
D			СНО
Е			0
F			



Tin Lead



SOLDERED SEAM				
YES	NO			
DEPTH	ETCHED F			

VENT OR ACCESS HOLES OR SLOTS				
	PLEASE DESCRIBE HERE:			

NO YES

## PART NUMBER OR LOGO

TEL 508-747-0300 • FAX 508-746-9639

photoetch@tech-etch.com • www.tech-etch.com

Tech-Etch, Inc.

45 Aldrin Road

Plymouth, MA 02360

PLEASE DESCRIBE HERE AND INCLUDE NO LOGO FILE WITH YOUR RFQ: YES

## NOTES:

1. MATERIALS: 1/2 HARD BRASS, CDA 260

2. FINISH: 200 MICROINCHES MINIMUM, BRIGHT TIN PER ASTM B-545

3. SOLDER TYPE: NONE

FILL IN

DIM

DIM

DIM

DIM

DIM

DIM

- 4. THIS DRAWING IS FOR STANDARD TECH-ETCH BOARD LEVEL SHIELDS. OTHER CONFIGURATIONS AND OPTIONS ARE AVAILABLE. PLEASE CONTACT THE FACTORY FOR APPLICATION ASSISTANCE AND CUSTOM DESIGNS.
- 5. SUGGESTED SOURCE OF SUPPLY: TECH-ETCH, INC., 45 ALDRIN ROAD, PLYMOUTH, MA 02360

<b>UNLESS OTHERWISE</b>		
SPECIFIED:		
DIMENSIONS IN INCHES.		

**TOLERANCES TO BE:** .XX ±.015"

.XXX ±.010" ANGLES ±3 DEG

CUSTOMER / REF DOC:

SCALE:

NONE

DOC. REVISION DATE:

CUSTOMER PART NUMBER:

DESCRIPTION:

10/4/18

STD. BOARD LEVEL SHIELD - ONE-PIECE