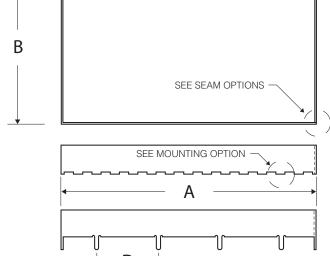
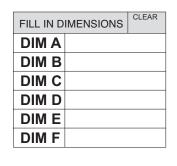
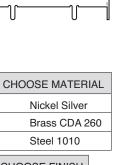
HIT ENTER AS YOU FILL IN THE SHADED AREAS TO COMPLETE THE STANDARD SHIELD DESCRIPTION

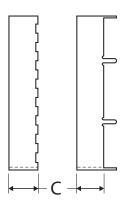


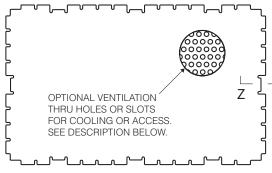




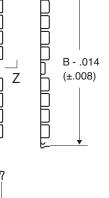
CHOOSE FINISH
Bright Tin
Matte Tin
Tin Lead

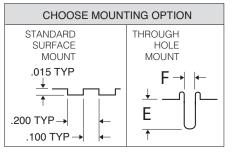




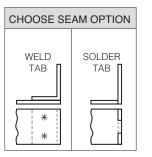


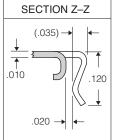
→ .125 TYP → .150 TYP A - .014 (±.008) -











DEPTH ETCHED PART NUMBER OR LOGO	
NO	PLEASE DESCRIBE HERE AND INCLUDE LOGO FILE WITH YOUR RFQ:
YES	

TEL 508-747-0300 • FAX 508-746-9639

photoetch@tech-etch.com • www.tech-etch.com

NOTES:

- 1. MATERIALS: FENCE .015" 1/2 HARD BRASS, CDA 260; COVER .010" FULL HARD BRASS, CDA 260.
- 2. FINISH: 200 MICROINCHES MINIMUM, BRIGHT TIN PER ASTM B-545
- 3. MEASURED IN A RESTRAINED CONDITION.
- 4. THIS DRAWING IS FOR STANDARD TECH-ETCH BOARD LEVEL SHIELDS. OTHER CONFIGURATIONS AND OPTIONS ARE AVAILABLE. PLEASE CONTACT THE FACTORY FOR APPLICATION ASSISTANCE AND CUSTOM DESIGNS.
- 5. SUGGESTED SOURCE OF SUPPLY: TECH-ETCH, INC., 45 ALDRIN ROAD, PLYMOUTH, MA 02360

UNLESS OTHERWISE SPECIFIED:

DIMENSIONS IN INCHES. **TOLERANCES TO BE:** .XX ±.015"

.XXX ±.010" ANGLES ±3 DEG

SCALE:

NONE

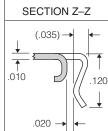
DESCRIPTION:

STD. BOARD LEVEL SHIELD - FENCE/COVER

DOC. REVISION DATE: 10/4/18

CUSTOMER PART NUMBER:

CUSTOMER / REF DOC:



Tech-Etch, Inc.

45 Aldrin Road

Plymouth, MA 02360